Ci130.2CS

Architectural Speaker

Product Overview

The KEF Ci130.2CS is a high performance shallow mount speaker designed for flush mount in-ceiling installations. It's a coincident point source design featuring KEF's proprietary Uni-Q[®] technology with a driver array that includes a 16mm high frequency aluminium dome tweeter mounted in the acoustic centre of the 130mm low frequency woofer. The tweeter features KEF's Tangerine Waveguide engineered to enhance high frequency dispersion and when combined with the Uni-Q array, creates a speaker that delivers exceptionally smooth and consistent sound across a wide listening area. The KEF Ci130.2CS is constructed using marine grade components and the Ultra-Thin Bezel and grille are treated with a UV protective coating making this speaker ideal for background, foreground, and announcement applications in indoor and outdoor venues such as hotel rooms, corridors and school hallways.





Key Features

KEF Uni-Q[®] Technology – This proprietary driver array places the tweeter in the acoustic centre of the woofer delivering wide dispersion with consistent sound characteristics throughout the space. Because the high and low frequencies originate from the same point, acoustic lobing problems common to other speaker designs are virtually eliminated allowing fewer speakers to deliver smooth coverage across a wider listening area.

Tangerine Waveguide – In addition to protecting the driver, the Tangerine Waveguide further enhances dispersion allowing for 140 degrees of coverage.

Weather Resistant – Manufactured using a proprietary plating and powder coating process, the KEF Ci130.2CS is UV protected and designed to withstand the harshest operating environments.

Ultra-Thin Bezel (UTB) – To maintain a premium aesthetic appearance, the ABS bezel was carefully engineered to be as thin as possible while maintaining the necessary structural rigidity.

Magnetic Grille – For security and ease of installation the grille attaches by a powerful magnetic circuit and can be painted to match any décor.

Covered Crossover Circuit – The cover adds structural rigidity to the speaker assembly while protecting the electrical crossover components from potential damage.

Universal cut-out – All KEF 130mm in-ceiling square speakers utilise the same opening for ease of installation and flexible component selection.

IP64 Certification – The speaker passed official IEC testing to ensure that splashing water would have no harmful effects on assembly components.

Architect and Engineer Specifications

The speaker shall be designed for in-ceiling installations and utilise a coincident point source design with the high frequency tweeter mounted in the acoustic centre of the low frequency woofer.

The speaker shall consist of a 130mm low frequency woofer and a 16mm aluminium dome high frequency tweeter featuring a waveguide for improved dispersion. It shall be mounted in a UV protected ABS baffle with a paintable bezel of no more than 5mm in width. The grille shall also be paintable, include a paint shield, and attach by a powerful magnetic circuit for ease of installation and security. The speaker shall be available with an optional rear enclosure and be IP64 certified. Without the rear enclosure, the speaker shall deliver a minimum frequency response of 52Hz - 20kHz +/- 6 dB, have a mounting depth of no more than 78mm, and a weigh of no more than 1.4kg.

The nominal impedance of the speaker shall be 8 ohms and it must achieve a minimum pressure sensitivity of 88 dB SPL at 1 meter on-axis with an input of 2.83 volts. The crossover frequency between the woofer and tweeter shall be 2.8kHz. The speaker shall meet numerous safety and performance standards listed by regulatory bodies around the world.

The speaker shall be the KEF Ci130.2CS.

Ci130.2CS

Architectural Speaker

Specifications

Model		Ci130.2CS
Series		C Series
Nominal impedance		8Ω
Sensitivity (2.83V/1m)		87dB
Frequency response (±6dB) open-backed		52Hz - 20kHz
Nominal coverage		140°
Max SPL		102dB
Crossover frequency		2.8kHz
Drive units	LF	130mm (5.25in.) Uni-Q
	MF	-
	HF	16mm (0.6in.)
Recommended amplifier power		10-80W
Recommended high-pass filter		55Hz
Product external dimensions $(H \times W \times D)$		184 x 184 mm x 83 mm (7.24 x 7.24 x 3.27in.)
Cut-out dimensions (H x W)		154 x 154mm (6.10 x 6.10in.)
Mounting depth from surface		77.1mm (3.03in.)
Net Weight		1.2kg (2.7lbs.)
Optional rough in frame		RIF130S
Optional rear enclosure		RNC130S
Ideal rear volume		20L
Minimum rear volume		12L

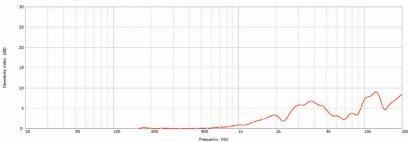
Visit KEF.COM for more about KEF and its products.

KEF reserves the right, in line with continuing research and development, to amend or change specifications. E&OE. The Ci speakers that utilise THX in the model name have undergone and passed certified THX approval.

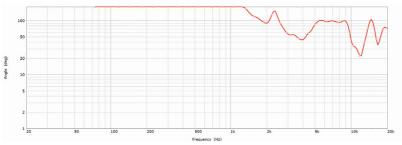
Ci130.2CS

Architectural Speaker

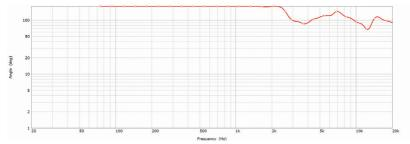
Directivity Index



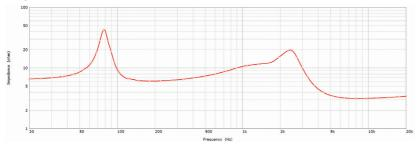
Beamwidth -3dB



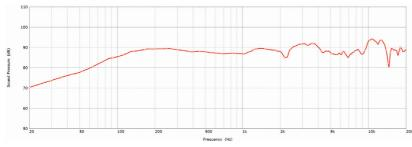
Beamwidth -6dB



Impedance

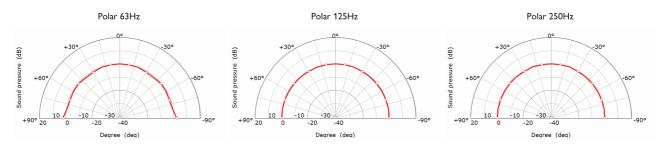


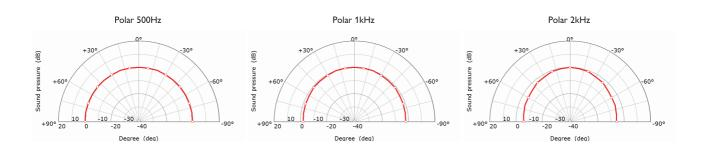
Sensitivity (2.83V/1m)

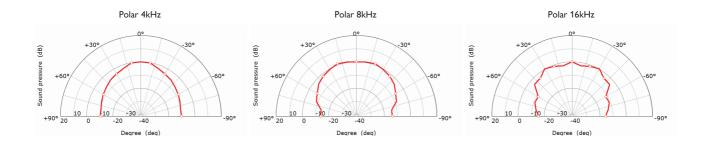


Architectural Speaker

Polar Responses

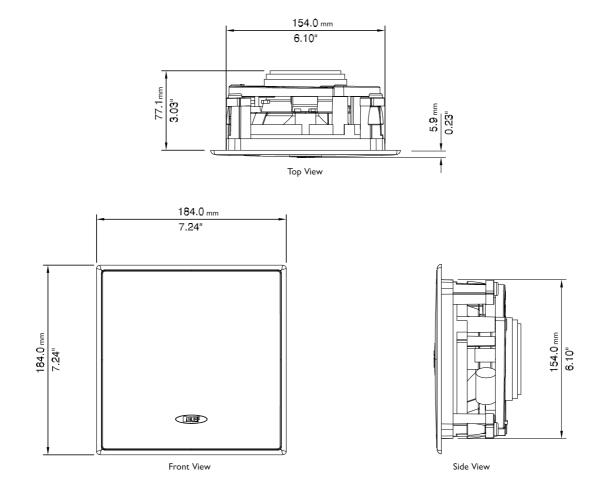


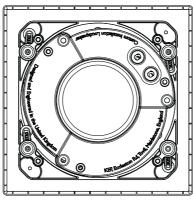




Architectural Speaker

Mechanical Diagrams







Dimensions in mm (inches) KEF reserves the right, in line with continuing research and development, to amend or change specifications. E&OE.